
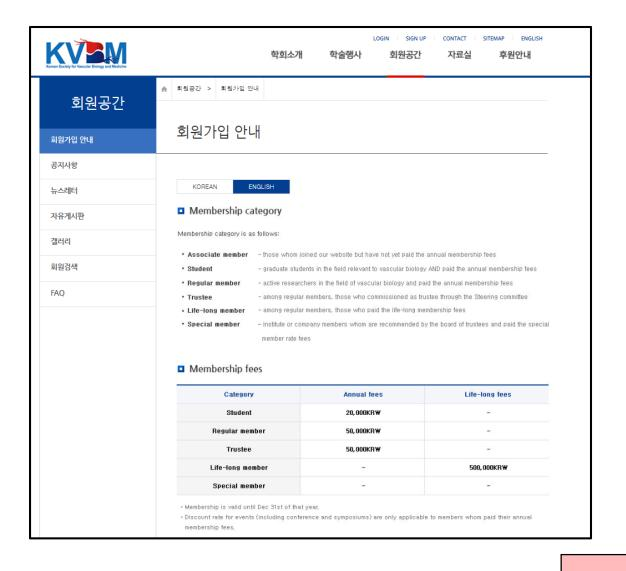
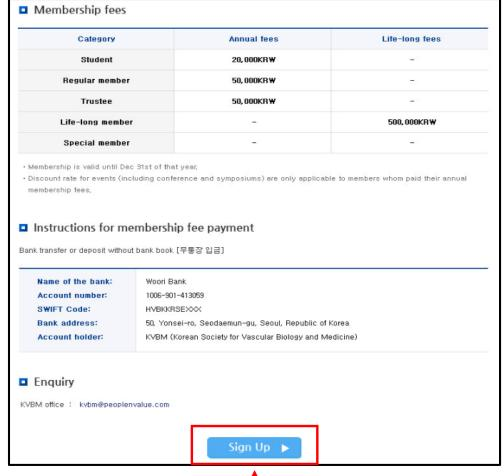
1. Click the "SIGN UP" button at the top of the KVBM webpage.



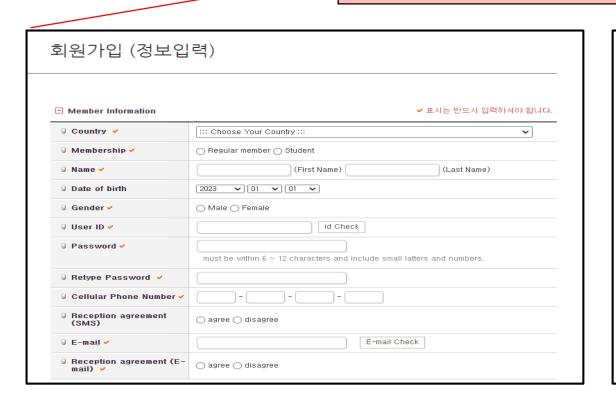
2. After clicking "SIGN UP," you will be directed to this page.

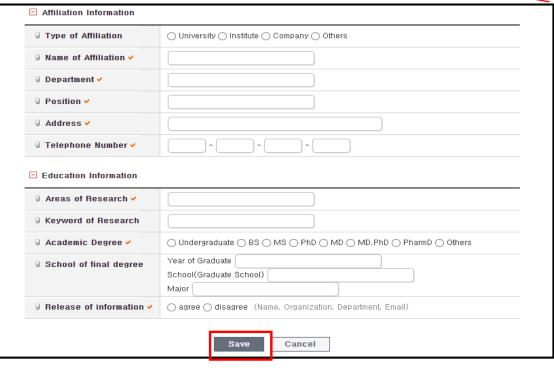




3. Click the "Sign Up" button at the bottom of the page.

4. Input all of your information.





www.kvbm.org 내용:

회원가입이 완료되었습니다. 마이페이지>회비납입 메뉴에서 회원등급 업 신청을 해주십시오

This window indicates that your registration has been completed. Follow the instructions on the next page to proceed with the membership payment process.

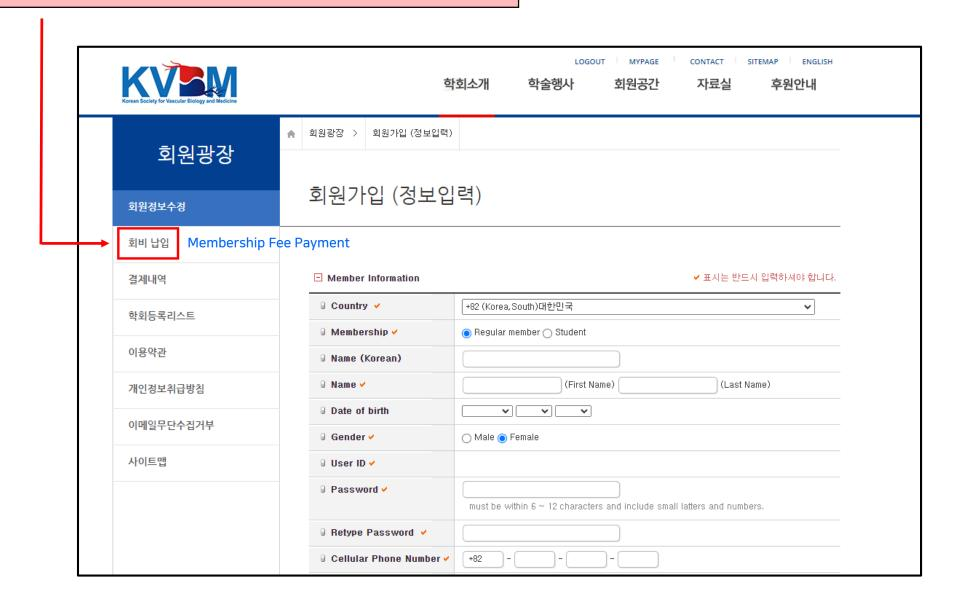
5. Then, click the "Save" button at the bottom of the page.

6. After completion, a registration completion pop-up will appear. Click OK.

7. Then, go back to the homepage and click the "MYPAGE" button.



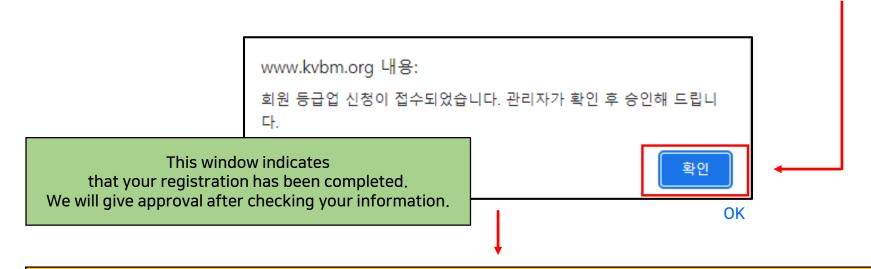
8. Click the "Membership Fee Payment" button.



9. You will then be directed to a page to pay for membership fees.



12. A confirmation window will pop up. Click "OK".



We will try to approve your information within 12 hrs.

If you would like to expedite the approval process, please contact the secretariat of KVBM(kvbm@peoplenvalue.com).

13. After approval, You will be able to login to the KVBM website.



Your registration has been completed.